KOMATSU



D71EX/EXi/PX/PXi-24

crawler dozer



Net horsepower

237 HP (177 kW) @ 2,100 rpm

Operating weight

D71EX-24: 49,824 lbs. (22,600 kg)
D71PX-24: 50,927 lbs. (23,100 kg)
D71PX-24 Wide: 52,690 lbs. (23,900 kg)
D71EXi-24: 50,045 lbs. (22,700 kg)
D71PXi-24: 51,147 lbs. (23,200 kg)
D71PXi-24 Wide: 52,911 lbs. (24,000 kg)

Blade capacity (ISO 9246)

Power angle tilt (PAT) dozer D71EX-24: 5.8 yd³ (4.43 m³) D71PX-24: 6.1 yd³ (4.66 m³) D71PX-24 Wide: 6.6 yd³ (5.05 m³) D71EXi-24: 5.8 yd³ (4.43 m³) D71PXi-24: 6.1 yd³ (4.66 m³) D71PXi-24 Wide: 6.6 yd³ (5.05 m³)

Next-generation intelligence

How do you make one of the industry's most capable, dependable dozers even better? Make it smart. The industry's newest slant-nosed, intelligent HST dozer features the latest IMC 2.0 capabilities.

Lift layer control

Achieves consistent lift layers with automatic control to help you increase your productivity.

Quick surface creation

Creates a temporary design surface with the press of a button.

Proactive dozing control

Cut and carry work performed with the smoothness of an experienced operator. Has the ability to operate automatically 100% of the time.

Tilt steering control

Reduces need for constant operator corrections toward target point.

Two antennas to support multiple global navigation satellite system (GNSS)

Improved satellite signal stability and reception offer more reliability and accuracy.

Factory-installed information and communication technology (ICT) system standard



Photos may include optional equipment

Net horsepower 237 HP (177 kW) @ 2,100 rpm

Operating weight

D71EX-24: 49,824 lbs. (22,600 kg)
D71PX-24: 50,927 lbs. (23,100 kg)
D71PX-24 Wide: 52,690 lbs. (23,900 kg)
D71EXi-24: 50,045 lbs. (22,700 kg)
D71PXi-24: 51,147 lbs. (23,200 kg)
D71PXi-24 Wide: 52,911 lbs. (24,000 kg)

Blade capacity (ISO 9246)

Power angle tilt (PAT) dozer D71EX-24: 5.8 yd³ (4.43 m³) D71PX-24: 6.1 yd³ (4.66 m³) D71PX-24 Wide: 6.6 yd³ (5.05 m³) D71EXi-24: 5.8 yd³ (4.43 m³) D71PXi-24: 6.1 yd³ (4.66 m³) D71PXi-24 Wide: 6.6 yd³ (5.05 m³)



Innovative. Integrated. Intelligent.

Standard Intelligent Machine Control 2.0

Standard factory-installed integrated 3D GNSS intelligent machine control system.

Factory-installed machine control components

Machine control components are factory installed and designed as an integral part of the base machine for improved durability.

Komatsu quality

Machine control components and system validated to Komatsu's rigorous quality and durability standards.

Industry standard compatibility

Machine control system makes use of common industry design data file norms and supports typical base station communication.

Simple operator interface

Simple touch-screen control box with multicolor customizable display.

3D GNSS machine control standard

All on-machine components standard, including control box, GNSS receiver/radio, GNSS antenna and enhanced inertial measuring unit sensor.

Finish grade performance

Upgraded sensor package and intelligent logic provides for finish grade accuracy in an integrated system without traditional blade-mounted sensors.

Enhanced inertial measuring unit (IMU+)

Chassis-mounted enhanced inertial measuring unit (IMU+) and intelligent logic provides for finish grade accuracy without blade-mounted sensors.

Two antennas supporting multiple GNSS

Work accuracy is improved by two antennas supporting the multiple GNSS.

Intelligent dozing mode settings

Operators are able to select between four distinct machine control operating modes to help optimize performance to the application whether cutting, spreading or other.

Operator selectable load settings

Machine control load settings can be adjusted between presets to tailor response to material conditions.

New Komatsu SAA6D114E-6, variable geometry, turbocharged and aftercooled, 8.85 liter diesel engine is EPA Tier 4 Final emissions certified.

Fluid neutral or better

Fuel and DEF total consumption is less than the fuel consumed by the prior model.

New Komatsu Diesel Particulate Filter (KDPF) and selective catalytic reduction (SCR) systems reduce particulate matter and NOx, while providing automatic regeneration that does not hinder daily operation.

New higher performance variable geometry turbocharger (VGT) uses a hydraulic actuator to provide optimal air flow under all speed and load conditions.

Komatsu auto idle shutdown helps reduce excessive idle time.

Auto engine idle reduces machine to low idle during times of inactivity.

Rear hydraulics (standard)

Rearview monitoring system (standard)

New large color monitor features:

- Easy-to-read large 7" high-resolution multicolor monitor
- Easy-to-use multiple tabular menus
- Easy-to-use onboard diagnostics that don't require a laptop
- Ecology guidance

Integrated rollover protection structure (ROPS) cab features:

- · Large, quiet, pressurized cab
- Excellent visibility with integrated ROPS structure
- · Air suspension high-capacity heated seat

New high-engine-RPM (H) mode helps maintain ground speed during heavy blade load applications.

Parallel Link Undercarriage System (PLUS)

provides up to double the wear life compared to the conventional undercarriage and helps lower repair and maintenance costs.

Triple labyrinth final drive provides additional protection for the final drive floating seals.

Intelligent Machine Control (IMC)





Intelligent Machine Control (IMC) 2.0

D71EXi/PXi-24 utilizes Intelligent Machine Control 2.0 (IMC 2.0), a GNSS* system that automatically controls the blade to three-dimensional design data. IMC 2.0 utilizes the industry's first proactive dozing control logic, lift layer control, quick surface creation and tilt steering control. A two-antenna system supports multiple GNSS, which provides less downtime and more work time. These added features make for improved production and efficiency.

*GNSS (global navigation satellite system): General term for satellite positioning systems such as GPS, GLONASS, etc.

Quick surface creation

Operators can create a temporary design surface with the press of a button. Designed to simplify infield surface creation within the control box, it allows for more utilization of IMC 2.0.



Tilt steering control

The blade automatically tilts under a heavy load to maintain a straight line of travel, to help optimize productivity throughout each pass and reduce operator fatigue.



Auto/manual switch

A conveniently located on/off switch gives the operator control when IMC 2.0 is active.

Function switches

Cut/fill offset switch

The target surface height can be quickly adjusted by pressing the offset switch (button).

Back grade mode switchAllows for automatic control during back grading.




Cut/fill offset switch

Back grade mode switch

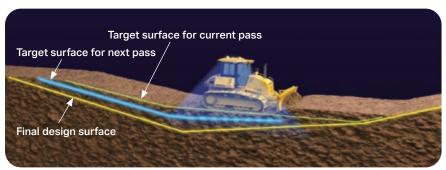
Lift layer control

Advance earthwork productivity and maintain compaction quality by automatically controlling lifts to the desired heights with respect to the mapped terrain. Excess fill is eliminated as automatic blade control will follow finish surface once lifts have reached finish grade.



Proactive dozing control

Operators can utilize automatic blade control from rough grading to finish grading work. Proactive dozing control understands the terrain in the path of each cut, maximizes the blade load throughout the pass regardless of the terrain ahead and achieves productivity similar to that of an experienced operator.



Two antennas support multiple GNSS

Work accuracy is improved by two antennas supporting the multiple GNSS.

Improvement of blade accuracy on slope

Blade accuracy is maintained during slope work.

Reliability of blade accuracy

Galileo, QZSS and BeiDou can be used in addition to GPS and GLONASS. Since the satellite capture rate is improved, the machine can be used in any time zone.





0.20m 2 0.20m 0.10m 0.10m 0.10m 0.20m 0.20

KOMATSU

Control box

- 1 L.H. LED indicator 2 Upper LED indicator
- R.H. LED indicator
- Ower ON/OFF and menu switch (Press: Display the main menu / Hold down: Turn ON/OFF the power supply)
- 5 Zoom in switch Zoom out switch
- 7 Toggle main view switch (Press: Switch the display of main window / Hold down: Adjust the brightness and sound volume)
- 1 Left window 2 Main window 3 Lower window
- 4 Right window 5 Speed control ON/OFF
- 6 Take a topo shot 7 Simple grading ON/OFF
- 8 Cut depth selection 9 Smooth start ON/OFF
- 10 Tilt steering ON/OFF 11 Toggle As-built mode change view to [none], [cut fill], [pass counts]
- 12 Quick surface creation (Create slope plane surface)
- 13 Lift layer control (Create as-built design surface)
- 1 Elevation control key 2 Slope control key
- GNSS status
 Radio status
 Cut/Fill offset
 Cut/Fill reading
 Tilt of blade

- Lift indicator
- *This is a typical main screen of control box.

Automatic dozing from grass to grade

Benefits of IMC 2.0



Improved finish grading

Applications: Finish grading

- · Analyzes terrain and 3D model to proactively position blade in hard-to-grade areas
- · Helps prevent overcutting at finish grade



Lift layer control

Applications: Lifting, compaction quality control

- · Maintain precise lift thickness
- · Automatically spreads lift from existing terrain and helps prevent overfill
- · Up to double the production of prior model



Proactive dozing control

Applications: Stripping topsoil, high-production dozing

- · Uses data from previous pass to plan the next pass
- · Automatically cut/strip from existing terrain
- Helps new operators perform like experienced ones



Tilt steering control

- · Automatically tilts blade to maintain straight travel while rough dozing
- · Maintains consistent power to the ground and track

Use automation throughout the entire process

Bidding Stripping topsoil

Mass excavation

Finish grading

Compared to previous IMC control methods

Compared to traditional methods

Performance features

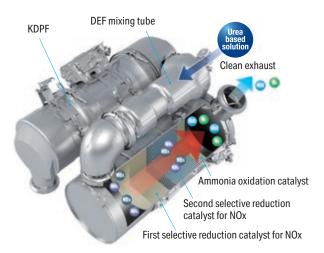
Komatsu's emission regulations-compliant engine

New regulations effective in 2014 require the reduction of NOx emissions. In addition to refining the Tier 4 Interim technologies, Komatsu developed a new selective catalytic reduction (SCR) device in-house.

Technologies applied to the engine

Heavy-duty aftertreatment system

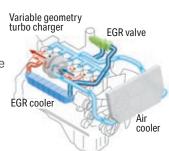
This system combines a Komatsu Diesel Particulate Filter (KDPF) and selective catalytic reduction (SCR). The SCR NOx reduction system injects the correct amount of DEF at the proper rate, transforming NOx into nontoxic water (H2O) and nitrogen gas (N2).




Heavy-duty cooled exhaust gas recirculation (EGR) system

The system recirculates a portion of exhaust gas into the air intake and lowers combustion temperatures, thereby reducing NOx emissions. EGR gas flow has been decreased for Tier 4 final with the addition

of SCR technology. The system achieves a dynamic reduction of NOx, while helping reduce fuel consumption below Tier 4 Interim levels.





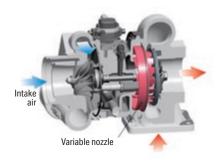
- 1 Variable geometry turbocharger (VGT)
- 2 SCR
- 3 Komatsu diesel particulate filter (KDPF)
- 4 Exhaust gas recirculation (EGR) cooler

Advanced electronic control system

The electronic control system performs high-speed processing of all signals from sensors installed in the vehicle, providing total control of equipment in all conditions. Engine condition information is displayed via an onboard network to the monitor inside the cab, providing necessary information to the operator. Additionally, managing the information via Komtrax helps customers keep up with required maintenance.

Variable geometry turbocharger (VGT) system

The VGT system features proven Komatsu-designed hydraulic technology for variable control of airflow and supplies optimal air according to load conditions. It provides better exhaust temperature management. The Tier 4 Final version has an improved propeller design for increased performance.

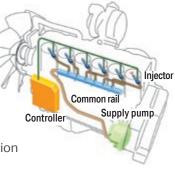


Performance features

Heavy-duty high-pressure common rail (HPCR) fuel injection system

The system is designed to achieve an optimal injection of high-pressure fuel by means of computerized control, providing close-to-complete combustion to reduce PM emissions. The system uses high-pressure injection, thereby reducing

both PM emissions and fuel consumption over the entire range of engine operating conditions. The Tier 4 Final engine has advanced fuel injection timing for reduced fuel consumption and lower soot levels.



Redesigned combustion chamber at top of piston

The combustion chamber at the top of the piston has an optimized shape designed to improve combustion and further reduce NOx, particulate matter, fuel consumption and noise.



Komatsu closed crankcase ventilation (KCCV)

The KCCV efficiency is significantly increased from previous models from approximately 50% to 95% efficiency.

Selectable working mode

P mode is the mode designed for powerful operation and maximum production. E mode is designed for general dozing applications providing adequate speed and power while saving energy. For CO2 reduction and energy saving, the monitor panel allows the operator to easily switch the working mode, depending on the work at hand.

P mode (power mode)

With P mode, the engine outputs its full power, allowing the machine to perform tasks requiring large production, heavy-load and uphill work.

E mode (economy mode)

With E mode, the engine outputs enough power for the work without delivering unnecessary power. This mode allows for energy-saving operation and is suitable for the work on a ground where the machine may cause shoe slip and the work not requiring large power such as downhill dozing, leveling and light-load work.

H mode (high engine idle speed mode)

H mode is installed to only North American specification. Compared with the P mode, the engine high idle speed is higher in the H mode. This setting allows subtle changes in load to be detected, which is suitable for power-intensive work.

Auto idle shutdown function

Komatsu auto idle shutdown helps reduce idle time and operating costs.

Auto-decelerator

The auto-decelerator automatically decreases the engine speed after selected period since the work equipment or travel lever return neutral.

At light load work, changing to E mode automatically helps to reduce fuel consumption.



Productivity and workability features

Hydrostatic transmission (HST) with electronic control

The D71EX/PX-24 is equipped with Komatsudesigned HST, which provides smooth, powerful turns. Fully electronic control provides full automatic shifting and enables smooth control. The travel speed can be selected smoothly with the UP/ DOWN switch, and the engine power is maximized in all speed ranges. In addition, a powerful and smooth turn is achieved by controlling the outer track faster and the inner crawler track slower.



Effective work for HST

Grading: Operator can select the optimum vehicle speed.

Pushing: Engine power can be transmitted to the tracks consistently no matter the blade load — operators don't have to select the right gear.

Side cutting: Machine can maintain consistent power to tracks when turning under a load.

Work on soft ground: HST provides smooth control of machine speed without reduction in torque.

Ground speed control: Equipped with four speed presets or 20 speed steps, power can be controlled without reducing engine speed.

Production improvement

Equipped with a new SAA6D114E-6 engine whose horsepower is the largest in this class. Combined with the newly designed large-capacity blade, it works high production.

Rated engine horsepower (net)

237 HP (177kW)

Hydraulically driven cooling fan

The engine cooling fan's speed is electronically controlled. The fan speed depends on engine coolant, oil temperatures and the fan will only rotate as fast as is necessary to adequately cool the machine's fluid. This system increases fuel efficiency, reduces the operating noise levels and requires less horsepower than a belt driven fan.

Long track-on-ground and oscillating track frame

Long track-on-ground and oscillating track frames improve machine stability and grading/dozing performance.

Steering speed increase

Speeds up the outer crawler when turning, improving maneuverability and turnability.

Enhanced steering mode

FNR shift mode: Allows operator to optimize forward and reverse shifting response speed.

Steering mode: Improved steering performance with operator adjustable turning speed. Fast mode enables the outside track to speed up, while maintaining machine travel speed to improve maneuverability and turning.

Enhanced blade mode

Blade drop speed mode: New operator adjustable blade drop response, with added quick drop feature.

Blade tilt mode: Operator adjustable blade tilt response.

Blade lift mode: Operator adjustable blade lift response.

Productivity and workability features

PAT dozer with adjustable pitch

A power angle power tilt dozer blade with adjustable blade pitch system is available. This blade is available for the D71EX/EXi/PX/PXi-24 machines. The hydraulic blade tilt, angling function and manually adjustable blade pitch add versatility and productivity in a variety of applications.





6.6 yd³(PX-wide)/6.1 yd³(PX)/5.8 yd³(EX)

Looking for a clear line of sight? Let us help you see what you're missing!

Features:

- · Rear-mounted radiator
- Enhanced cab-forward design with integrated ROPS
- · Super slant-nose engineering

Benefits:

- Improved visibility: Rear radiator placement allows for a lower front height
- Operator confidence: Enhanced field of view facilitates safe practices
- Comfortable: Superior cab-forward design for a balanced ride





Control features



Palm command control system (PCCS) levers

Komatsu's ergonomically designed PCCS handles create an operating environment with complete operator control.

PCCS

The low-effort PCCS joystick controls all directional movements, including machine travel speed as well as counter-rotation.

Electronic-controlled hydraulic system

The electronic-controlled, palm commanded joystick provides precise blade control. New blade angling switch operation provides easier and predictable blade control.





One-pedal design (decelerator/brake pedal) controls speed during operation

Machine operation is simple due to brake function integration into the decelerator pedal. Machine travel speed can be controlled using one pedal. The pedal function can be changed by a mode selector switch.

Decelerator mode: The pedal can decelerate engine rpms and vehicle travel speed. It can be used for all applications.

Brake mode: The pedal can decelerate vehicle travel speed while maintaining highengine speed. This mode can be helpful to maintain workequipment speed, while using the brake function.



Working environment

Integrated ROPS (ISO 3471) cab

The D71EX/EXi/ PX/PXi-24 has an integrated ROPS (ISO 3471) cab. High rigidity and superb sealing performance sharply reduce noise and



vibration for the operator and discourage dust from entering the cab. In addition, side visibility is increased because external ROPS (ISO 3471) structure and posts are not required.

Comfortable ride with cab damper mounting

The D71EX/EXi/PX/PXi-24's cab mount uses a cab damper system that provides shock and vibration absorption conventional mounting systems cannot match. The silicon-oil-filled cab damper mount helps to isolate the cab from the machine body, suppressing vibration and providing a quiet, comfortable operating environment.

Auxiliary input jack and two electrical outlets

By connecting an auxiliary device to this plug input, the operator can play audio from a mobile device through the machine's sound system. Two DC 12-volt electrical outlets provide a power source for a radio or other equipment.



Auxiliary input jack USB port

Multifunction audio

Features an AM/FM radio, and AUX, USB and Bluetooth wireless-enabled products can be connected.



Comfortable ride with heated operator seat

The operator seat has adjustable lumbar support, tilt and an electric heater. It is easy to adjust to the operator's shape.
Also, standard seat heat makes it possible to work comfortably in the winter.



LED lights

LED lights are equipped on the machine. The visibility under low-light environment is improved, and work at night with ease.





Additional operator convenience equipment

Rearview monitor system

On the large LCD color monitor, the operator can view, through one camera, areas directly behind the machine. This camera can be synchronized with reverse operation.





Secondary engine shutdown switch

A new secondary switch has been added at the side of the front console to shut down the engine.



Operator presence sensing system

This feature locks out hydraulics under certain conditions to prevent unintentional movement when the operator is not in the seat.

Technology features

Large multilingual high-resolution LCD monitor

A large, user-friendly color monitor provides easy-to-understand information for the operator. Excellent screen visibility is achieved with a high-resolution LCD monitor that is easy to read at various angles and lighting conditions. Easy-to-operate switches and function keys simplify multifunction operations. The monitor displays data in 26 languages.



Multimonitor with troubleshooting function to minimize downtime

Various meters, gauges and warning functions are centrally arranged on the multimonitor. The monitor simplifies start-up inspection and promptly warns the operator with a lamp and buzzer if any abnormalities occur. In



addition, countermeasures are indicated in four levels to help prevent major machine issues. Replacement times for required planned maintenance services are also indicated.

Energy-saving operation

Ecology guidance

In order to support efficient operation, the following four messages are displayed for fuel-saving operation. These can be disabled by the operator, if desired.

- 1) Avoid excessive engine idling
- 2) Use economy mode to save fuel
- Avoid hydraulic relief pressure
- 4) Avoid overload



Fuel consumption display

Ecology gauge

To help the operator perform more efficiently and minimize energy consumption, an easy-to-read ecology gauge is displayed on the left of the multimonitor screen.

Fuel consumption display

Average fuel consumption during the day is displayed and updated every 10 seconds.

Ecological operation report for assistance

Komtrax is Komatsu's remote equipment and fleet monitoring system. Wireless technology and a secure web-based application offers the information needed to make the best possible operation and management decisions. From location, actual hours worked and fuel consumption to maintenance monitoring, abnormality codes and load frequency, Komtrax creates reports that are easy to read and understand. The new D71EX/EXi/PXi-24 adds the following new information for fuel consumption reduction:

- Guidance to improve fuel consumption
- Ecological operation report
- Report operation hours by operation mode
 E, P or H mode


Reliability and maintenance features

Excellent reliability and durability

Parallel Link Undercarriage System (PLUS)

Komatsu's new PLUS provides less downtime plus longer wear with up to 40% lower undercarriage maintenance costs compared to conventional undercarriage. Rotating bushings eliminate the cost and downtime for bushing turns, and strengthened rollers and links increase wear life up to two times. With PLUS, individual links can be replaced with common track tools.





Rotating bushing

Modular design

Designed with durability in mind, the machine takes a modular approach, utilizing castings for strength and reduction in parts.



Self-adjusting idler support

The self-adjusting idler support provides constant and even tension on idler guide plates, reducing noise and vibration and increasing undercarriage life.

Dozer frame

Steel castings reduce the number of welds, improving frame rigidity and strength.

Mainframe

High-rigidity simple hull frame structure combined with thick plates and steel castings provide increased reliability and durability.



D71EX/EXi/PX/PXi-24

Easy maintenance

Planned maintenance is the only way to ensure long service life from your equipment. That's why Komatsu designed the D71EX/PX-24 with conveniently located maintenance points to make necessary inspections and maintenance quick and easy.

Hydraulically driven swing-up fan

The D71EX/PX-24 utilizes a swing-up fan with a gas

strut-assisted lift system to provide easy access to the (side-by-side) radiator, oil cooler and charge air cooler. The swing-



up feature makes it easier to access cooling cores. The hydraulic fan has a cleaning mode where the fan rotates in the reverse direction and helps to clear off objects in front of the cooling areas.

Daily checks

All daily checks can be performed efficiently from the left side of the machine.

Easy sampling

Added sampling port for oil and coolant on machine, so you can sample very easily.





Engine oil — Coolant

Hydraulic oil -

Equalizer bar side pins


Remote grease nipple on track-frame, so you can grease equalizer bar side pins easily.





Tie-offs

Anchor points of tie-off are installed. They are used to connect the safety belts of workers for maintenance and cleaning work.



Komatsu helps you bring it all together

Get the most out of your fleet on My Komatsu

We've designed a portal that makes it easy to collect, visualize and monitor data for both Komatsu machines and other OEM machines. My Komatsu also gives you one easy source for accessing manuals and purchasing parts for your machines.

- Quickly collect, view and manage intuitive data displays in one location
- Help keep costs under control
- Benchmark machine performance and track fuel consumption
- Monitor for theft and unauthorized use
- Receive timely maintenance alerts



My Komatsu, our comprehensive portal, analyzes telematics data from your on-machine technology — Komtrax and Komtrax Plus, or from other OEMs — and displays it on easy-to-read dashboards. Now you can get the powerful analytics you need to manage your costs and enhance your fleet's efficiency without a complicated process or expensive third-party solutions.



DataTelematics data is generated by on-machine technology.

Storage

Telematics data flows into data storage. ISO 15143-3 (AEMP 2.0) facilitates the extraction and raw data to your choice of databases.





Connection

Choose how you want to connect and view your data. Go to multiple systems, send to a third party, or easily connect it all through My Komatsu.



My Komatsu connects telematics data from Komatsu and non-Komatsu equipment and creates powerful analytics dashboard views.



Get more from an IMC machine with Smart Construction

You can have more control over your projects, efficiency and profitability when data is easily shared, replicated, updated and analyzed. That's what Smart Construction software, services and solutions are all about.



An IMC dozer is capable of dozing to plan with incredible precision and efficiency when working off a 3D design.

Have paper plans turned into digital 3D design files with our **Smart Construction Design** service.

Transfer files wirelessly to any cellular connected machine or data collector — from almost anywhere — with **Smart Construction Remote**, saving hours of time. You can also review near real-time machine data with a phone or computer.



As a dozer tracks, it tracks as-built data. Smart Construction, a productivity tracking, site visualization and site management tool can easily quantify production and easily report to and invoice clients.

We can help you implement these solutions and even train your staff to use them. Technology solution experts and trainers are available by phone, online or at your job site to help you thrive on your digitalization journey.

komatsu.com/smart-construction

Komatsu maintenance and repair programs

Simplify the complexities of machine owning and operating costs and enhance the value of your equipment with Komatsu's tiered maintenance and repair offerings. Manage your active coverage programs through the My Komatsu customer interface and take advantage of attractive financing options.

- · Solutions that fit your needs and ease your mind
- Fixed maintenance and repair costs for the life of the contract
- National coverage



Komatsu Care Complimentary

Complimentary maintenance

Our complimentary scheduled maintenance program for the first three years or 2,000 hours, whichever occurs first.

Komatsu Care Plus

Extended maintenance

A continuation of the Komatsu Care program. Along with regularly scheduled maintenance and national distributor coverage, you get a variety of added benefits.

Komatsu Care Plus II

Extended maintenance and repair

Everything in the Komatsu Care Plus program bundled with comprehensive repair coverage for qualifying repairs.

Komatsu Care Plus III

Extended maintenance, repair and consumables
A comprehensive program that simplifies your
equipment's total cost of ownership with a fixed cost
per hour for qualifying repairs and replacements.

Komatsu Care Advantage Warranty

Extended warranty

Protect your equipment in the event a covered component fails due to a defect in material or workmanship. Repairs are performed by Komatsutrained experts using Komatsu genuine parts.

komatsu.com/maintenance-repair

Komatsu Financial

Financial services built for your business success. komatsu.com/financing

Komatsu Genuine Parts

Engineered to help extend the life of your Komatsu machine. Now available on the My Komatsu parts store.

komatsu.com/parts

Komatsu training

Comprehensive training support — virtually, at our facility or where most convenient.

komatsu.com/training



D71EX/EXi/PX/PXi-24

Engine*

Model	Komats	su SAA6D114E-6*		
Туре	Water-cooled, 4-cycle, direct injection			
Aspiration	Komatsu variable geomet afterco	try turbocharged, ooled, cooled EGR		
Number of cylinders		6		
Bore x stroke	114 mm x 144	.5 mm 4.5" x 5.7"		
Piston displacement		8.85 L 540 in ³		
Horsepower				
SAE J1995	Gross	179 kW 240 HP		
ISO 9249 / SAE J1349	Net	177 kW 237 HP		
Hydraulic fan at maximum speed	Net	159 kW 213 HP		
	Rated rpm	2,100		
Fan drive type		Hydraulic		
Governor	All-speed and mid-	range, electronic		
Lubrication system				
Method	Gear pump, fo	orced lubrication		
Filter	Full-flow			

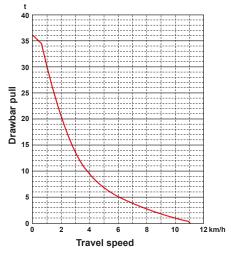
^{*}EPA Tier 4 Final emissions certified.

Hydraulic transmission

Dual-path, hydrostatic transmission provides extensive speed changes up to 6.8 mph (11 km/h). The variable capacity travel motors allow the operator to select the optimum speed to match specific jobs. Travel control lock lever and neutral switch.

Travel speed (quick shift mode)*	Forward	Reverse
1st	0-3.8 km/h 0-2.4 mph	0-4.5 km/h 0-2.8 mph
2nd	0-6.5 km/h 0-4 mph	0-7.5 km/h 0-4.7 mph
2.5th	0-8.4 km/h 0-5.2 mph	0-9.3 km/h 0-5.8 mph
3rd	0-11 km/h 0-6.8 mph	0-11 km/h 0-6.8 mph
Travel speed (variable mode)	Forward	Reverse
1st	0.8-11 km/h 0.5-6.8 mph	0.8-11 km/h 0.5-6.8 mph

^{*}Quick shift speeds are adjustable in the monitor.



Final drives

In-shoe mounted axial piston type travel motors with integrated two-stage planetary gear reduction. Compact in-shoe mount can reduce risk of damage by debris. Bolt-on sprocket for easy displacement.

Steering system

PCCS joystick control for all directional movements. Pushing the joystick forward results in forward machine travel, while pulling it backward reverses the machine. Simply tilt the joystick to the left or right to make a turn. Tilting the joystick fully to the left or right activates counter-rotation. HST eliminates steering clutches and brakes, providing smooth, powerful turns. Fully electronic control enables smooth operation. The PCCS utilizes shift buttons to increase and decrease speed.

Minimum turning radius	
D71EX-24/ D71EXi-24	3.1 m 10'2"
D71PX-24/ D71PXi-24	3.1 m 10'2"
D71PX-24 Wide/ D71PXi-24 Wide	3.3 m 10'10"

Undercarriage

Suspension	Oscillating-type with equalizer bar and pivot shafts
Track roller frame	Monocoque, large section, durable construction
Rollers and idlers	Lubricated track rollers
Lubricated tracks	

Parallel Link Undercarriage System (PLUS) with lubricated rotating bushings for extended system wear life and lower maintenance costs. Track tension is adjusted easily with grease gun.

	D71EX-24/ D71EXi-24	D71PX-24/ D71PXi-24	D71PX-24 Wide/ D71PXi-24 Wide
Number of track rollers (each side)	8	8	8
Type of shoes (standard)	Single grouser	Single grouser	Single grouser
Number of shoes (each side)	45	45	45
Grouser height	65 mm 2.6"	65 mm 2.6"	65 mm 2.6"
Shoe width (standard)	610 mm 24"	760 mm 30"	915 mm 36"
Ground contact area	39,960 cm ² 43 ft ²	49,780 cm ² 53.6 ft ²	59,930 cm ² 64.5 ft ²
Ground pressure (with dozer, ROPS cab) (ISO 16754)	43 kPa 6.3 psi	40 kPa 5.8 psi	35 kPa 5.0 psi
Track gauge	2230 mm 7'3"	2230 mm 7'3"	2385 mm 7'10"
Length of track on ground	3275 mm 10'8.9"	3275 mm 10'8.9"	3275 mm 10'8.9"

Service refill capacities

Coolant	54.5 L	14.4 U.S. gal
Fueltank	439 L	116.0 U.S. gal
Engine oil	30.5 L	8.1 U.S. gal
Hydraulic tank	154 L	40.7 U.S. gal
Final drive, each side	10 L	2.6 U.S. gal
DEFtank	20 L	5.3 U.S. gal

Operating weight (approximate)

Tractor weight: Including ROPS (ISO 3471) cab, U frame for PAT dozer, rated capacity of lubricant, coolant, full fuel tank, operator and standard equipment.

D71EXi-24	21,350 kg 47,069 lbs.
D71PXi-24	21,800 kg 48,061 lbs.
D71PXi-24 Wide	22,500 kg 49,604 lbs.

Operator weight: Including PAT dozer, ROPS (ISO 3471) cab, operator, standard equipment, rated capacity of lubricant, coolant and full fuel tank.

D71EX-24	22,600 kg 49,824 lbs.
D71PX-24	23,100 kg 50,927 lbs.
D71PX-24 Wide	23,900 kg 52,690 lbs.
D71EXi-24	22,700 kg 50,045 lbs.
D71PXi-24	23,200 kg 51,147 lbs.
D71PXi-24 Wide	24,000 kg 52,911 lbs.

Dimensions

	D71EX D71EX		D71PX-24/ D71PXi-24		D71PX-24 D71PXi-2		
Α	3870 mm	152"	4010 mm	158"	4295 mm	169"	
В	500 mm	20"	515 mm	20"	555 mm	22"	
С	1265 mm	50"	1265 mm	50"	1265 mm	50"	
D	1090 mm	43"	1090 mm	43"	1090 mm	43"	
Е	705 mm	28"	705 mm	28"	705 mm	28"	
F	3275 mm	129"	3275 mm	129"	3275 mm	129"	
G	5810 mm	229"	5810 mm	229"	5810 mm	229"	
Н	3330 mm	131"	3330 mm	131"	3330 mm	131"	
_1	65 mm	3"	65 mm	3"	65 mm	3"	
J	2230 mm	88"	2230 mm	88"	2385 mm	94"	
K	610 mm	24"	760 mm	30"	915 mm	36"	
L	2840 mm	112"	2990 mm	118"	3300 mm	130"	
М	3575 mm	141"	3705 mm	146"	3970 mm	156"	
N	6515 mm	256"	6540 mm	257"	6600 mm	260"	

Ground clearance: 410 mm 1'4"

Hydraulic system

Closed-center load sensing system (CLSS) designed for precise and responsive control, and for efficient simultaneous operation.

Hydraulic control unit:

All spool control valves externally mounted remote to the hydraulic tank. Piston-type hydraulic pump with capacity (discharge flow) of 235 ltr/min 62.3 U.S. gal/min at rated engine rpm.

Relief valve setting	28.8	MPa 294 kg/cm ² 4,177 psi
Hydraulic cylinders		Double-acting, piston type
	Number of cylinders	Bore
Blade lift	2	120 mm 4.7"
Blade tilt	1	130 mm 5.1"
Blade angle	2	110 mm 4.3"

11. J. P. 21 9. J. 698	
Hydraulic oil capacity (refill)	
Power angle tilt dozer	154 L 40.7 U.S. gal
Control valves	
3-spool control valve for power angle tilt dozer	
Positions	
Blade lift	Raise, hold, lower, and float
Blade tilt	Right, hold, and left
Blade angle	Right, hold, and left
Additional control valve required for scarifier	
Positions	
Scarifier lift	Raise, hold, and lower

Dozer equipment

	Overall length with dozer	Blade capacity	Blade width x height	Max. lift above ground	Max. drop below ground	Max. tilt adjustment	Additional weight
D71EX-24/D71EXi-24	5810 mm	4.42 m ³	3870 mm x 1265 mm	1090 mm	705 mm	500 mm	0 kg 0 lbs
Power angle tilt dozer	19'1"	5.8 yd	12'8" x 4'2"	42.9"	27.76"	19.7"	(included)
D71PX-24/ D71PXi-24	5810 mm	4.65 m ³	4010 mm x 1265 mm	1090 mm	705 mm	515 mm	0 kg 0 lbs
Power angle tilt dozer	19'1"	6.1 yd	13'2" x 4'2"	42.9"	27.76"	20.3"	(included)
D71PX-24 Wide/ D71PXi-24 wide	5810 mm	5.02 m ³	4295 mm x 1265 mm	1090 mm	705 mm	555 mm	0 kg 0 lbs
Power angle tilt dozer	19'1"	6.6 yd	14'1" x 4'2"	42.9"	27.76"	21.9"	(included)

Blade capacities are based on the SAE recommended practice J1265.

 $Use of high-tensile-strength \, steel \, in \, moldboard \, for \, strengthened \, blade \, construction.$

Equipment

Cab	D71	D71i
Air conditioner: non-freon type, with heater, defroster and pressurizer	•	•
Automatic climate control	•	•
Cup holder	•	•
Electronic fuel control dial	•	•
Foot rests, high mounted	•	•
Front, rear and door wipers	•	•
Horn, electric	•	•
Large LCD high-resolution color monitor	•	•
LED working lights, 4 front and 2 rear	•	•
Low-back air suspension seat, fabric material, with heat and cooling	•	•
Monitor: multi-function, 7-inch, high-resolution, color	•	•
Operator presence seat-sensor	•	•
Radio, AM/FM with auxiliary jack, USB, Bluetooth	•	•
Rearview mirrors	•	•
Rearview monitoring system (1 camera)	•	•
Retractable seat belt (3-in width)	•	•
ROPS cab (ISO 3471) and FOPS (ISO 3449) Level 2	•	•
Tie-offs (ISO 14567)	•	•
Two 12 V accessory outlets	•	•
Electrical system	D71	D71i
Alternator (90 Amp, 24 Volt)	•	•
Backup alarm	•	•
Batteries, large capacity (2 x 12 Volt), (930 CCA)	•	•
Battery master disconnect switch with lockout tagout provision	•	•
Engine shutdown secondary switch	•	•
Engine idle auto shutdown with adjustable timer	•	•
Starter motor (11 kW/24 V)	•	•
Engine	D71	D71i
Above hood air intake pipe with centrifugal pre-cleaner	•	•
Air cleaner, double element with dust indicator	•	•
Auto-deceleration system	•	•
B20 compatible fuel lines	•	•
Fuel high efficiency filter	•	•
Fuel pre-filter with water separator	•	•
Grid heater - starting aid in cold weather	•	•
Komatsu Diesel Particulate Filter (KDPF)		
(= /	•	•
Komatsu SAA6D114E-6, Tier 4 final, 8.9 L displacement	•	•
. ,		
Komatsu SAA6D114E-6, Tier 4 final, 8.9 L displacement	•	•
Komatsu SAA6D114E-6, Tier 4 final, 8.9 L displacement Komatsu Variable Geometry Turbocharger (KVGT)	•	•
Komatsu SAA6D114E-6, Tier 4 final, 8.9 L displacement Komatsu Variable Geometry Turbocharger (KVGT) Large-capacity cooling system	•	•
Komatsu SAA6D114E-6, Tier 4 final, 8.9 L displacement Komatsu Variable Geometry Turbocharger (KVGT) Large-capacity cooling system Programmable auto-idle shut down	•	•
Komatsu SAA6D114E-6, Tier 4 final, 8.9 L displacement Komatsu Variable Geometry Turbocharger (KVGT) Large-capacity cooling system Programmable auto-idle shut down Selective catalytic reduction (SCR)	•	•
Komatsu SAA6D114E-6, Tier 4 final, 8.9 L displacement Komatsu Variable Geometry Turbocharger (KVGT) Large-capacity cooling system Programmable auto-idle shut down Selective catalytic reduction (SCR) Strainer, fuel tank fill Swing-up radiator fan, reversible, electronic control, hydraulic driven	•	•
Komatsu SAA6D114E-6, Tier 4 final, 8.9 L displacement Komatsu Variable Geometry Turbocharger (KVGT) Large-capacity cooling system Programmable auto-idle shut down Selective catalytic reduction (SCR) Strainer, fuel tank fill Swing-up radiator fan, reversible, electronic control, hydraulic driven Technology	•	•
Komatsu SAA6D114E-6, Tier 4 final, 8.9 L displacement Komatsu Variable Geometry Turbocharger (KVGT) Large-capacity cooling system Programmable auto-idle shut down Selective catalytic reduction (SCR) Strainer, fuel tank fill Swing-up radiator fan, reversible, electronic control, hydraulic driven Technology Automatic reverse grading	• • • • • • • • D71	• • • • • • D71i
Komatsu SAA6D114E-6, Tier 4 final, 8.9 L displacement Komatsu Variable Geometry Turbocharger (KVGT) Large-capacity cooling system Programmable auto-idle shut down Selective catalytic reduction (SCR) Strainer, fuel tank fill Swing-up radiator fan, reversible, electronic control, hydraulic driven Technology Automatic reverse grading Dual band UHF/915 radio and antenna kit	• • • • • • • • • • • • • • • • • • •	• • • • • • • • • • • • • • • • • • •
Komatsu SAA6D114E-6, Tier 4 final, 8.9 L displacement Komatsu Variable Geometry Turbocharger (KVGT) Large-capacity cooling system Programmable auto-idle shut down Selective catalytic reduction (SCR) Strainer, fuel tank fill Swing-up radiator fan, reversible, electronic control, hydraulic driven Technology Automatic reverse grading Dual band UHF/915 radio and antenna kit Dual cab-mounted GNSS antennas, control box, stroke sensing cylinders	• • • • • • • • • • • • • • • • • • •	• • • • • • • • • • • • • • • • • • •
Komatsu SAA6D114E-6, Tier 4 final, 8.9 L displacement Komatsu Variable Geometry Turbocharger (KVGT) Large-capacity cooling system Programmable auto-idle shut down Selective catalytic reduction (SCR) Strainer, fuel tank fill Swing-up radiator fan, reversible, electronic control, hydraulic driven Technology Automatic reverse grading Dual band UHF/915 radio and antenna kit Dual cab-mounted GNSS antennas, control box,	• • • • • • • • • • • • • • • • • • •	• • • • • • • • • • • • • • • • • • •
Komatsu SAA6D114E-6, Tier 4 final, 8.9 L displacement Komatsu Variable Geometry Turbocharger (KVGT) Large-capacity cooling system Programmable auto-idle shut down Selective catalytic reduction (SCR) Strainer, fuel tank fill Swing-up radiator fan, reversible, electronic control, hydraulic driven Technology Automatic reverse grading Dual band UHF/915 radio and antenna kit Dual cab-mounted GNSS antennas, control box, stroke sensing cylinders EMMS (Equipment Management Monitoring System)	0 0 0 0 0 0 0 0 0 0 0	D71i •
Komatsu SAA6D114E-6, Tier 4 final, 8.9 L displacement Komatsu Variable Geometry Turbocharger (KVGT) Large-capacity cooling system Programmable auto-idle shut down Selective catalytic reduction (SCR) Strainer, fuel tank fill Swing-up radiator fan, reversible, electronic control, hydraulic driven Technology Automatic reverse grading Dual band UHF/915 radio and antenna kit Dual cab-mounted GNSS antennas, control box, stroke sensing cylinders EMMS (Equipment Management Monitoring System) including system monitoring with self diagnostics	• • • • • • • • • • • • • • • • • • •	• • • • • • • • • • • • • • • • • • •
Komatsu SAA6D114E-6, Tier 4 final, 8.9 L displacement Komatsu Variable Geometry Turbocharger (KVGT) Large-capacity cooling system Programmable auto-idle shut down Selective catalytic reduction (SCR) Strainer, fuel tank fill Swing-up radiator fan, reversible, electronic control, hydraulic driven Technology Automatic reverse grading Dual band UHF/915 radio and antenna kit Dual cab-mounted GNSS antennas, control box, stroke sensing cylinders EMMS (Equipment Management Monitoring System) including system monitoring with self diagnostics Includes on-machine components such as IMU+	• • • • • • • • • • • • • • • • • • •	0 0 0 0 0 0 0 0 0 0 0 0
Komatsu SAA6D114E-6, Tier 4 final, 8.9 L displacement Komatsu Variable Geometry Turbocharger (KVGT) Large-capacity cooling system Programmable auto-idle shut down Selective catalytic reduction (SCR) Strainer, fuel tank fill Swing-up radiator fan, reversible, electronic control, hydraulic driven Technology Automatic reverse grading Dual band UHF/915 radio and antenna kit Dual cab-mounted GNSS antennas, control box, stroke sensing cylinders EMMS (Equipment Management Monitoring System) including system monitoring with self diagnostics Includes on-machine components such as IMU+ Integrated 3D GNSS machine control system	• • • • • • • • • • • • • • • • • • •	0 0 0 0 0 0 0 0 0 0 0 0 0
Komatsu SAA6D114E-6, Tier 4 final, 8.9 L displacement Komatsu Variable Geometry Turbocharger (KVGT) Large-capacity cooling system Programmable auto-idle shut down Selective catalytic reduction (SCR) Strainer, fuel tank fill Swing-up radiator fan, reversible, electronic control, hydraulic driven Technology Automatic reverse grading Dual band UHF/915 radio and antenna kit Dual cab-mounted GNSS antennas, control box, stroke sensing cylinders EMMS (Equipment Management Monitoring System) including system monitoring with self diagnostics Includes on-machine components such as IMU+ Integrated 3D GNSS machine control system Komatsu Intelligent Machine Control 2.0	• • • • • • • • • • • • • • • • • • •	D71i

Battery lockout/fagout provision Battery lockout/fagout provision Crankcase guard Crankcase guard Engine hood and side panel with locks Engine hood and side panel with locks Engine hood and side panel with locks Front pull hook Front with triple labyrinth seal Front pull hook Front sweeps Class and covers Class and covers Class and covers Class and covers Closs and covers			
Closed engine hood Crankcase guard Engine hood and side panel with locks Final drive with triple labyrinth seal Front pull hook Front sweeps Hitch Locks, filler caps and covers Long drawbar Provision mounts for optional bolt-on screens Provision mounts for optional bolt-on screens Provision mounts for optional reinforced radiator mask Provision mounts for for the device for provisional reinforced radiator mask Provision mounts for for the device for provisional reinforced radiator for provision mounts for for the fort for provision for for attachment Powertrain and steering control (PCC) blade hydraulic swith three sensitivity adjustment modes Powertrain and steering control (PCC) blade hydraulic swith three sensitiv	Guards and covers	D71	D71i
Crankcase guard Engline hood and side panel with locks Engline hood and side panel with locks Engline hood and side panel with locks Front pull hook Front pull hook Front sweeps □ □ □ Hitch □ Locks, filler caps and covers □ Long drawbar Provision mounts for optional bolt-on screens Provision mounts for optional bolt-on screens Provision mounts for optional reinforced radiator mask □ Rear A/C guard □ □ Side screens □ □ Side screens □ □ Track roller guards, center and end section Track roller guards, full length □ Under guard □ Hydraulics and controls Hydraulics for EPC Blade cylinder hoses, standard type Electronic float function Electronic front attachment Rear hydraulics for scarifier or level 1 winch Powertrain and steering controls Portion of the screen sensitivity adjustment modes Electronically controlled HST with Quickshift (4) or variable (20 speed) Electronically controlled HST with Quickshift (4) or variable (20 speed) Electronically controlled HST with Quickshift (4) or variable (20 speed) Electronically controlled HST with Quickshift (4) or variable (20 speed) Electronically controlled HST with Quickshift (4) or variable (20 speed) Electronically controlled HST with Quickshift (4) or variable (20 speed) Electronically controlled HST with Quickshift (4) or variable (20 speed) Electronically controlled HST with Quickshift (4) or variable (20 speed) Electronically controlled HST with Quickshift (4) or variable (20 speed) Electronically controlled HST with Quickshift (4) or variable (20 speed) Electronically controlled HST with Quickshift (4) or variable (20 speed) Electronically controlled HST with Quickshift (4) or variable (20 speed) Electronically controlled HST with Quickshift (4) or variable (20 speed) Electronically controlled HST with Quickshift (4) or variable (20 speed) Electronically controlled HST with Quickshift (4) or variable (20 speed) Electronically controlled HST with Quickshift (4) or variable (20 speed) Electronically controlled HST with Quickshift (4) or variable (20 speed) Electr	Battery lockout/tagout provision	•	•
Engine hood and side panel with locks Final drive with triple labryinth seal Final drive with triple labryinth seal Front pull hook Front sweeps	Closed engine hood	•	•
Final drive with triple labyrinth seal Front pull hook Front sweeps III Hitch OO OC Locks, filler caps and covers OF or wision mounts for optional bolt-on screens Provision mounts for optional reinforced radiator mask Provision mounts for optional reinforced radiator mask Provision mounts for optional reinforced radiator mask Pear A/C guard III Prack roller guard III Prack roller guards, center and end section Frack roller guards, center and end section Frack roller guards, center and end section Frack roller guards, full length OO OO Hydraulics and controls D71 D71 D71 Prack counter for EPC Blade cylinder hoses, standard type Electronic float function Electronic proportional control (EPC) blade hydraulics with three sensitivity adjustment modes Electronic proportional control (EPC) blade hydraulics with three sensitivity adjustment modes Electronic front attachment OF O		•	•
Front pull hook Front sweeps □□□□ Hitch □○□ Locks, filler caps and covers □□□ Hord grawbar □○□ Provision mounts for optional bolt-on screens □□□□ Provision mounts for optional reinforced radiator mask □□□□ Rear screen □□□□□ Sjride screens □□□□ Sprocket inner guard □□□□ Track roller guards, center and end section Track roller guards, full length Under guard □□□ Hydraulics and controls D71 D71i Accumulator for EPC □□□ Blade cylinder hoses, standard type Electronic float function Electronic proportional control (EPC) blade hydraulics with three sensitivity adjustment modes Electronic front attachment Electronic for for For elevel 1 winch Powertrain and steering controls D71 D71i Combination brake/decel pedal Track counter rotation Electronically controlled HST with Quickshift (4) or variable (20 speed) E/P/H working mode selection Palm command control (PCCS) with electronic control Reverse speed presets □□ Under guards, full length Poni D71i P71i Parallel Link Undercarriage System (PLUS) □□ Reverse speed presets □□ P71 P71i P71i P71i P71i P71i P71i P71i	Engine hood and side panel with locks	•	•
Front sweeps Hitch O O O Clocks, filler caps and covers Long drawbar O O Provision mounts for optional bolt-on screens Provision mounts for optional reinforced radiator mask Ear A/C guard C Rear Screen C Rear Scr		•	•
Hitch Locks, filler caps and covers Long drawbar Provision mounts for optional bolt-on screens Provision mounts for optional reinforced radiator mask Rear AIC guard Rear screen Side screens Side screens Sprocket inner guard Track roller guards, full length Under guard Hydraulics and controls Reverse green Side screens Sprocket inner guard Track roller guards, full length Under guard Hydraulics and controls D71 D71i Accumulator for EPC Side screens D72 Side screens Sprocket inner guard Sprocket inner guards, full length Sprocket inner guard Sprocke			
Long drawbar OOO OPTOVISION mounts for optional bolt-on screens Provision mounts for optional reinforced radiator mask OOO Rear A/C guard COUNTY Rear screen COUNTY			
Long drawbar			
Provision mounts for optional bolt-on screens Provision mounts for optional reinforced radiator mask Rear A/C guard Rear A/C guard Side screens Side screens Sprocket inner guard Track roller guards, center and end section Track roller guards, full length O Under guard Louder guard Loud	<u> </u>		
Provision mounts for optional reinforced radiator mask Rear A/C guard Rear screen Side screens Sprocket inner guard Track roller guards, center and end section Track roller guards, center and end section Track roller guards, full length Under guard Hydraulics and controls Porti Recumulator for EPC Blade cylinder hoses, standard type Electronic float function Electronic proportional control (EPC) blade hydraulics with three sensitivity adjustment modes Electronic front attachment Rear hydraulics for front attachment Rear hydraulics for scarifier or level 1 winch Powertrain and steering controls D71 D71i Combination brake/decel pedal Firack counter rotation Electronically controlled HST with Quickshift (4) or variable (20 speed) E/P/H working mode selection Palm command control (PCCS) with electronic control Reverse speed presets D71 D71i			
Rear A/C guard Rear screen Side screens Side screens Sprocket inner guard Track roller guards, center and end section Track roller guards, full length Under guard Under guard Under guard Under guard Track roller guards, full length Under guard Un			
Rear screen Side screens Side screens Side screens Sprocket inner guard Track roller guards, center and end section Track roller guards, center and end section Track roller guards, full length O O Under guard Hydraulics and controls Accumulator for EPC Selade cylinder hoses, standard type Electronic float function Electronic float function Electronic proportional control (EPC) blade hydraulics with three sensitivity adjustment modes Electronic transmission and hydraulic lockout Hydraulics for front attachment Rear hydraulics for scarifier or level 1 winch Powertrain and steering controls D71 D71i Combination brake/decel pedal Track counter rotation Electronically controlled HST with Quickshift (4) or variable (20 speed) Electronically controlled HST with Quickshift (4) or variable (20 speed) Electronically controlled reserved by the electronic control Reverse speed presets Undercarriage and work equipment D71 D71i Parallel Link Undercarriage System (PLUS) 610 mm (24") single grouser track shoes (EX) 760 mm (30") single grouser track shoes (EX) 915 mm (36") single grouser track shoes (EX) 915 mm (36") single grouser track shoes (PX) 916 mm (30") single grouser track shoes (PX) 917 mm 71" Arakimum lift above ground -Maximum li			
Side screens Sprocket inner guard Frack roller guards, center and end section Frack roller guards, full length Under guard Hydraulics and controls Portional function Electronic float function Electronic proportional control (EPC) blade hydraulics with three sensitivity adjustment modes Electronic front attachment Rear hydraulics for scarifier or level 1 winch Powertrain and steering controls D71 D71i Combination brake/decel pedal Frack counter rotation Electronically controlled HST with Quickshift (4) or variable (20 speed) Electronically controlled HST with Quickshift (4) or variable (20 speed) Electronically controlled HST with electronic control Reverse speed presets Undercarriage and work equipment Parallel Link Undercarriage System (PLUS) 610 mm (24") single grouser track shoes (PX) 915 mm (36") single grouser track shoes (PX) 916 mm (24") single grouser track shoes (PX) 917 mm 7"1" - Weight (including hydraulic control unit) - Maximum lift above ground - Multi-shank scarifier - Weight (including hydraulic control unit) - Maximum lift above ground - Maximum lift ab			
Sprocket inner guard			
Track roller guards, center and end section Track roller guards, full length Under guard Hydraulics and controls Accumulator for EPC Electronic float function Electronic proportional control (EPC) blade hydraulics with three sensitivity adjustment modes Electronic transmission and hydraulic lockout Hydraulics for front attachment Rear hydraulics for scarifier or level 1 winch Power train and steering controls Combination brake/decel pedal Track counter rotation Electronically controlled HST with Quickshift (4) or variable (20 speed) E/P/H working mode selection Palm command control (PCCS) with electronic control Reverse speed presets Undercarriage and work equipment D71 D71i			
Track roller guards, full length O Under guard Hydraulics and controls Blade cylinder hoses, standard type Electronic float function Electronic proportional control (EPC) blade hydraulics with three sensitivity adjustment modes Electronic transmission and hydraulic lockout Hydraulics for front attachment Rear hydraulics for roarfier or level 1 winch Powertrain and steering controls D71 D71i Combination brake/decel pedal Track counter rotation Electronically controlled HST with Quickshift (4) or variable (20 speed) E/P/H working mode selection Palm command control (PCCS) with electronic control Reverse speed presets Undercarriage and work equipment D71 D71i Parallel Link Undercarriage System (PLUS) 610 mm (24") single grouser track shoes (EX) 760 mm (30") single grouser track shoes (EX) 915 mm (36") single grouser track shoes (PX) 915 mm (36") single grouser track shoes (PX) 925 mm (36") single grouser track shoes (PX) 915 mm (36") single grouser track shoes (PX) 926 mm (36") single grouser track shoes (PX) 915 mm (36") single grouser track shoes (PX) 927 mm (36") single grouser track shoes (PX) 928 mr (36") single grouser track shoes (PX) 929 mm (36") single grouser track shoes (PX) 920 mm (36") single grouser track shoes (PX) 930 mm (36") single grouser track shoes (PX) 940 mm (36") single grouser track shoes (PX) 950 mm (36") single grouser track shoes (PX) 960 mm (36") single grouser track shoes (PX) 971 mm (36") single grouser track shoes (PX) 972 mm (36") single grouser track shoes (PX) 973 mm (36") single grouser track shoes (PX) 974 mm (36") single grouser track shoes (PX) 975 mm (36") single grouser track shoes (PX) 976 mm (36") single grouser track shoes (PX) 977 mm (36") 977 m			•
Hydraulics and controls D71 D71i Accumulator for EPC Blade cyfinder hoses, standard type Electronic float function Electronic proportional control (EPC) blade hydraulics with three sensitivity adjustment modes Electronic transmission and hydraulic lockout Hydraulics for front attachment Powertrain and steering controls Combination brake/decel pedal Track counter rotation Electronically controlled HST with Quickshift (4) or variable (20 speed) E/P/H working mode selection Palm command control (PCCS) with electronic control Reverse speed presets Undercarriage and work equipment Parallel Link Undercarriage System (PLUS) F10 mm (30") single grouser track shoes (EX) F10 mm (30") single grouser track shoes (PX) F11 mm (36") single grouser track shoes (PX) F12 mm (36") single grouser track shoes (PX) F13 mm (36") single grouser track shoes (PX) F14 maximum lift above ground Hydraulic control unit) Hydraulic link Under speech with mud relief notches Multi-shank scarifier Hwaximum lift above ground Hydraulic control unit) Hydraulic speech spee			
Hydraulics and controls Accumulator for EPC Blade cylinder hoses, standard type Electronic float function Electronic proprotional control (EPC) blade hydraulics with three sensitivity adjustment modes Electronic transmission and hydraulic lockout Hydraulics for front attachment Rear hydraulics for scarifier or level 1 winch Powertrain and steering controls Combination brake/decel pedal Track counter rotation Electronically controlled HST with Quickshift (4) or variable (20 speed) E/P/H working mode selection Palm command control (PCCS) with electronic control Reverse speed presets Undercarriage and work equipment Parallel Link Undercarriage System (PLUS) 610 mm (24") single grouser track shoes (EX) 760 mm (30") single grouser track shoes (PX) 915 mm (36") single grouser track shoes (PX) 915 mm (36") single grouser track shoes (PX) Self-adjusting Idler support with recoil spring Sprockets, segmented with mud relief notches Multi-shank scarifier -Weight (including hydraulic control unit) -Maximum digging depth Fars book and O&M manual Grease gun holder Marks and plates, for USA and Puerto Rico Paint, Komatsu standard Parts book and O&M manual Shovel holder			
Accumulator for EPC Blade cylinder hoses, standard type Electronic float function Electronic proportional control (EPC) blade hydraulics with three sensitivity adjustment modes Electronic transmission and hydraulic lockout Hydraulics for front attachment Rear hydraulics for scarifier or level 1 winch Powertrain and steering controls Powertrain and steering controls D71 D71i Combination brake/decel pedal Track counter rotation Electronically controlled HST with Quickshift (4) or variable (20 speed) E/P/H working mode selection Palm command control (PCCS) with electronic control Reverse speed presets Undercarriage and work equipment D71 D71i Parallel Link Undercarriage System (PLUS) 610 mm (24") single grouser track shoes (EX) 760 mm (30") single grouser track shoes (PX) 915 mm (36") single grouser track shoes (PX) 915 mm (36") single grouser track shoes (PX) 915 mm (36") single grouser track shoes (PX) 95 prockets, segmented with mud relief notches Multi-shank scarifier -Weight (including hydraulic control unit) -Maximum lift above ground -Maximum lift above ground -Maximum digging depth Other standard equipment Other standard equipment Figure 4 Parts book and O&M manual Shovel holder • •		D71	D71;
Blade cylinder hoses, standard type Electronic float function Electronic proportional control (EPC) blade hydraulics with three sensitivity adjustment modes Electronic transmission and hydraulic lockout Hydraulics for front attachment Rear hydraulics for scarifier or level 1 winch Powertrain and steering controls D71 D71i Combination brake/decel pedal Track counter rotation Electronically controlled HST with Quickshift (4) or variable (20 speed) E/P/H working mode selection Palm command control (PCCS) with electronic control Reverse speed presets Undercarriage and work equipment Parallel Link Undercarriage System (PLUS) 610 mm (24") single grouser track shoes (EX) 760 mm (30") single grouser track shoes (EX) 915 mm (36") single grouser track shoes (PX) 915 mm (36") single g			
Electronic float function Electronic proportional control (EPC) blade hydraulics with three sensitivity adjustment modes Electronic transmission and hydraulic lockout Hydraulics for front attachment Rear hydraulics for scarifier or level 1 winch Powertrain and steering controls Combination brake/decel pedal Track counter rotation Electronically controlled HST with Quickshift (4) or variable (20 speed) E/P/H working mode selection Palm command control (PCCS) with electronic control Reverse speed presets Undercarriage and work equipment Parallel Link Undercarriage System (PLUS) 610 mm (24") single grouser track shoes (EX) 760 mm (30") single grouser track shoes (PX) 915 mm (36") single grouser track shoes (PX) 916 mm (30") single grouser track shoes (PX) 917 mm (30") single grouser track shoes (PX) 918 mm (36") single grouser track shoes (PX) 919 mm (36") single grouser track shoes (PX) 910 mm (30") single grouser track shoes (PX) 911 mm (36") single grouser track shoes (PX) 912 mm (36") single grouser track shoes (PX) 913 mm (36") single grouser track shoes (PX) 914 mm (30") single grouser track shoes (PX) 915 mm (36") single grouser track shoes (PX) 916 mm (30") single grouser track shoes (PX) 917 mm (30") single grouser track shoes (PX) 918 mm (36") single grouser track shoes (PX) 919 mm (30") single grouser track shoes (PX) 910 mm (30") single grouser track shoes (PX) 910 mm (30") single grouser track shoes (PX) 911 mm (30") single grouser track shoes (PX) 912 mm (30") single grouser track shoes (PX) 913 mm (30") single grouser track shoes (PX) 914 mm (30") single grouser track shoes (PX) 915 mm (30") single grouser track shoes (PX) 916 mm (30") single grouser track shoes (PX) 917 mm (30") single grouser track shoes (PX) 918 mm (30") single grouser track shoes (PX) 919 mm (30") single gro			•
Electronic proportional control (EPC) blade hydraulics with three sensitivity adjustment modes Electronic transmission and hydraulic lockout Hydraulics for front attachment Rear hydraulics for scarifier or level 1 winch Powertrain and steering controls D71 D71i Combination brake/decel pedal Track counter rotation Electronically controlled HST with Quickshift (4) or variable (20 speed) E/P/H working mode selection Palm command control (PCCS) with electronic control Reverse speed presets Undercarriage and work equipment D71 D71i Parallel Link Undercarriage System (PLUS) 610 mm (24") single grouser track shoes (EX) 760 mm (30") single grouser track shoes (PX) 915 mm (36") single grouser track shoes (PX) 915 mm (36") single grouser track shoes (PX) Self-adjusting Idler support with recoil spring Sprockets, segmented with mud relief notches Multi-shank scarifier -Weight (including hydraulic control unit) -Maximum lift above ground -Maximum digging depth S80 mm 1"11" Other standard equipment D71 D71i Grease gun holder Marks and plates, for USA and Puerto Rico Paint, Komatsu standard Parts book and O&M manual Shovel holder			•
Electronic transmission and hydraulic lockout Hydraulics for front attachment Rear hydraulics for scarifier or level 1 winch Powertrain and steering controls D71 D71i Combination brake/decel pedal Track counter rotation Electronically controlled HST with Quickshift (4) or variable (20 speed) E/P/H working mode selection Palm command control (PCCS) with electronic control Reverse speed presets Undercarriage and work equipment D71 D71i Parallel Link Undercarriage System (PLUS) 610 mm (24") single grouser track shoes (EX) 760 mm (30") single grouser track shoes (PX) 915 mm (36") single grouser track shoes (PX) 915 mm (36") single grouser track shoes (PX) 915 mm (36") single grouser track shoes (PX) 928 track/2 carrier rollers (each side) Self-adjusting Idler support with recoil spring Sprockets, segmented with mud relief notches Multi-shank scarifier -Weight (including hydraulic control unit) -Maximum lift above ground -Maximum lift above ground -Maximum digging depth Other standard equipment D71 D71i Grease gun holder Marks and plates, for USA and Puerto Rico Paint, Komatsu standard Parts book and O&M manual Shovel holder • •			
Hydraulics for front attachment Rear hydraulics for scarifier or level 1 winch Powertrain and steering controls Combination brake/decel pedal Track counter rotation Electronically controlled HST with Quickshift (4) or variable (20 speed) E/P/H working mode selection Palm command control (PCCS) with electronic control Reverse speed presets Undercarriage and work equipment Parallel Link Undercarriage System (PLUS) 610 mm (24") single grouser track shoes (EX) 760 mm (30") single grouser track shoes (PX) 915 mm (36") single grouser track shoes (PX) 915 mm (36") single grouser track shoes (PX) 915 mm (36") single grouser track shoes (PX) 916 mm (36") single grouser track shoes (PX) 917 mm (36") single grouser track shoes (PX) 918 track/2 carrier rollers (each side) Self-adjusting Idler support with recoil spring Sprockets, segmented with mud relief notches Multi-shank scarifier -Weight (including hydraulic control unit) -Maximum lift above ground -Maximum digging depth -Maximum depth	sensitivity adjustment modes	•	<u> </u>
Rear hydraulics for scarifier or level 1 winch Powertrain and steering controls Combination brake/decel pedal Track counter rotation Electronically controlled HST with Quickshift (4) or variable (20 speed) E/P/H working mode selection Palm command control (PCCS) with electronic control Reverse speed presets Undercarriage and work equipment Parallel Link Undercarriage System (PLUS) 610 mm (24") single grouser track shoes (EX) 760 mm (30") single grouser track shoes (PX) 915 mm (36") single grouser track shoes (PX) 915 mm (36") single grouser track shoes (PX) Self-adjusting Idler support with recoil spring Sprockets, segmented with mud relief notches Multi-shank scarifier -Weight (including hydraulic control unit) -Maximum lift above ground -Maximum digging depth Self-adjusting Idlers with recoil spring Other standard equipment Other standard equipment Parts book and O&M manual Shovel holder - Natimum of the standard - Parts book and O&M manual Shovel holder - Self-adjusting standard - Self-adj		•	•
Powertrain and steering controls Combination brake/decel pedal Track counter rotation Electronically controlled HST with Quickshift (4) or variable (20 speed) E/P/H working mode selection Palm command control (PCCS) with electronic control Reverse speed presets Undercarriage and work equipment Parallel Link Undercarriage System (PLUS) 610 mm (24") single grouser track shoes (EX) 760 mm (30") single grouser track shoes (PX) 915 mm (36") single grouser track shoes (PX) 8 track/2 carrier rollers (each side) Self-adjusting Idler support with recoil spring Sprockets, segmented with mud relief notches Multi-shank scarifier -Weight (including hydraulic control unit) -Maximum lift above ground -Maximum lift above ground -Maximum digging depth Other standard equipment Other standard equipment Parts book and D&M manual Shovel holder - e Shovel holder	_ 	•	•
Combination brake/decel pedal Track counter rotation Electronically controlled HST with Quickshift (4) or variable (20 speed) E/P/H working mode selection Palm command control (PCCS) with electronic control Reverse speed presets Undercarriage and work equipment Parallel Link Undercarriage System (PLUS) 610 mm (24") single grouser track shoes (EX) 760 mm (30") single grouser track shoes (PX) 915 mm (36") single grouser track shoes (PX) 8 track/2 carrier rollers (each side) Self-adjusting Idler support with recoil spring Sprockets, segmented with mud relief notches Multi-shank scarifier -Weight (including hydraulic control unit) -Maximum lift above ground -Maximum lift above ground -Maximum digging depth Other standard equipment Other standard equipment Parts book and D&M manual Shovel holder	Rear hydraulics for scarifier or level 1 winch	•	•
Track counter rotation Electronically controlled HST with Quickshift (4) or variable (20 speed) E/P/H working mode selection Palm command control (PCCS) with electronic control Reverse speed presets Undercarriage and work equipment Parallel Link Undercarriage System (PLUS) 610 mm (24") single grouser track shoes (EX) 760 mm (30") single grouser track shoes (PX) 915 mm (36") single grouser track shoes (PX) 915 mm (36") single grouser track shoes (PX) Self-adjusting Idler support with recoil spring Sprockets, segmented with mud relief notches Multi-shank scarifier -Weight (including hydraulic control unit) -Maximum lift above ground -Maximum lift above ground -Maximum digging depth Other standard equipment Other standard equipment Parts book and D&M manual Shovel holder Self-adjusting Idler support with recoil spring - Parts book and O&M manual Shovel holder	Powertrain and steering controls	D71	D71i
Electronically controlled HST with Quickshift (4) or variable (20 speed) E/P/H working mode selection Palm command control (PCCS) with electronic control Reverse speed presets Undercarriage and work equipment Parallel Link Undercarriage System (PLUS) 610 mm (24") single grouser track shoes (EX) 760 mm (30") single grouser track shoes (PX) 915 mm (36") single grouser track shoes (PX) 8 track/2 carrier rollers (each side) Self-adjusting Idler support with recoil spring Sprockets, segmented with mud relief notches Multi-shank scarifier -Weight (including hydraulic control unit) -Beam length -Maximum lift above ground -Maximum lift above ground -Maximum digging depth Other standard equipment Other standard equipment Parts book and D&M manual Shovel holder • Self-adjusting Idler support with recoil spring -Maximum digging depth D71 D71i D77i D77i D77i D77i Frease gun holder • Arks and plates, for USA and Puerto Rico Paint, Komatsu standard • • Shovel holder		•	•
E/P/H working mode selection Palm command control (PCCS) with electronic control Reverse speed presets Undercarriage and work equipment Parallel Link Undercarriage System (PLUS) 610 mm (24") single grouser track shoes (EX) 760 mm (30") single grouser track shoes (PX) 915 mm (36") single grouser track shoes (PX) 915 mm (36") single grouser track shoes (PX) 916 mm (30") single grouser track shoes (PX) 917 mm (36") single grouser track shoes (PX) 918 track/2 carrier rollers (each side) 919 Self-adjusting Idler support with recoil spring 910 Sprockets, segmented with mud relief notches 911 Multi-shank scarifier 912 - Weight (including hydraulic control unit) 913 - Havinum 1 1,780 kg 3,924 lbs. 914 - Havinum 1 1,780 kg 3,924 lbs. 915 - Havinum 1 1,780 kg 3,924 lbs. 916 - Havinum 1 1,780 kg 3,924 lbs. 917 - Havinum 1 1,780 kg 3,924 lbs. 918 - Havinum 1 1,780 kg 3,924 lbs. 919 - Havinum 1 1,780 kg 3,924 lbs. 910 - Havinum 1 1,780 kg 3,924 lbs. 911 - Havinum 1 1,780 kg 3,924 lbs. 912 - Havinum 1 1,780 kg 3,924 lbs. 913 - Havinum 1 1,780 kg 3,924 lbs. 914 - Havinum 1 1,780 kg 3,924 lbs. 915 - Havinum 1 1,780 kg 3,924 lbs. 915 - Havinum 1 1,780 kg 3,924 lbs. 916 - Havinum 1 1,780 kg 3,924 lbs. 917 - Havinum 1 1,780 kg 3,924 lbs. 918 - Havinum 1 1,780 kg 3,924 lbs. 919 - Havinum 1 1,780 kg 3,924 lbs. 919 - Havinum			
Palm command control (PCCS) with electronic control Reverse speed presets Undercarriage and work equipment Parallel Link Undercarriage System (PLUS) 610 mm (24") single grouser track shoes (EX) 760 mm (30") single grouser track shoes (PX) 915 mm (36") single grouser track shoes (PX) 916 mm (30") single grouser track shoes (PX) 917 mm (36") single grouser track shoes (PX) 918 track/2 carrier rollers (each side) 919 Self-adjusting Idler support with recoil spring 92 Sprockets, segmented with mud relief notches 93 Multi-shank scarifier 94 - Weight (including hydraulic control unit) 94 - Having man print above ground 95 - Having man print above ground 96 - Having man print above ground 96 - Having man print above ground 96 - Having man print above ground 97 - Having man print above ground 98 - Having man print above ground 99 - Having man print above ground 99 - Having man print above ground 90 - Having man print above			
Reverse speed presets Undercarriage and work equipment Parallel Link Undercarriage System (PLUS) 610 mm (24") single grouser track shoes (EX) 760 mm (30") single grouser track shoes (PX) 915 mm (36") single grouser track shoes (PX) 915 mm (36") single grouser track shoes (PX) 8 track/2 carrier rollers (each side) Self-adjusting Idler support with recoil spring Sprockets, segmented with mud relief notches Multi-shank scarifier -Weight (including hydraulic control unit) -Beam length -Maximum lift above ground -Maximum lift above ground -Maximum digging depth Other standard equipment Other standard equipment Forease gun holder Marks and plates, for USA and Puerto Rico Paint, Komatsu standard Parts book and 0&M manual Shovel holder • • D71 D71i			
Undercarriage and work equipment D71 D71i Parallel Link Undercarriage System (PLUS) • • 610 mm (24") single grouser track shoes (EX) • • 760 mm (30") single grouser track shoes (PX) • • 915 mm (36") single grouser track shoes (PX)*2 • • 8 track/2 carrier rollers (each side) • • Self-adjusting Idler support with recoil spring • • Sprockets, segmented with mud relief notches • • Multi-shank scarifier • • -Weight (including hydraulic control unit) 1,780 kg 3,924 lbs. -Beam length 2,170 mm 7'1" -Maximum lift above ground 640 mm 2'1" -Maximum digging depth 580 mm 1'11" Other standard equipment D71 D71i Grease gun holder • • Marks and plates, for USA and Puerto Rico • • Paint, Komatsu standard • • Parts book and 0&M manual • • Shovel holder • •			
Parallel Link Undercarriage System (PLUS) 610 mm (24") single grouser track shoes (EX) 760 mm (30") single grouser track shoes (PX) 915 mm (36") single grouser track shoes (PX)*2 0 0 8 track/2 carrier rollers (each side) 9 1			
610 mm (24") single grouser track shoes (EX) 760 mm (30") single grouser track shoes (PX) 915 mm (36") single grouser track shoes (PX)*2 0 0 8 track/2 carrier rollers (each side) Self-adjusting Idler support with recoil spring Sprockets, segmented with mud relief notches Multi-shank scarifier -Weight (including hydraulic control unit) -Beam length -Maximum lift above ground -Maximum lift above ground -Maximum digging depth Other standard equipment Forease gun holder Marks and plates, for USA and Puerto Rico Paint, Komatsu standard Parts book and 0&M manual Shovel holder • • • • • • • • • • • • • • • • • •			
760 mm (30") single grouser track shoes (PX) 915 mm (36") single grouser track shoes (PX)*2 0 0 8 track/2 carrier rollers (each side) Self-adjusting Idler support with recoil spring Sprockets, segmented with mud relief notches Multi-shank scarifier -Weight (including hydraulic control unit) -Beam length -Maximum lift above ground -Maximum digging depth -Maximum digging depth S80 mm 1"11" Other standard equipment Marks and plates, for USA and Puerto Rico Paint, Komatsu standard Parts book and 0&M manual Shovel holder • • • • • • • • • • • • • • • • • •			
915 mm (36") single grouser track shoes (PX)*2			
8 track/2 carrier rollers (each side) Self-adjusting Idler support with recoil spring Sprockets, segmented with mud relief notches Multi-shank scarifier -Weight (including hydraulic control unit) -Beam length -Maximum lift above ground -Maximum digging depth Other standard equipment Grease gun holder Marks and plates, for USA and Puerto Rico Paint, Komatsu standard Parts book and 0&M manual Shovel holder			
Self-adjusting Idler support with recoil spring Sprockets, segmented with mud relief notches Multi-shank scarifier -Weight (including hydraulic control unit) -Beam length -Maximum lift above ground -Maximum digging depth Other standard equipment Grease gun holder Marks and plates, for USA and Puerto Rico Paint, Komatsu standard Parts book and O&M manual Shovel holder • • • • • • • Shovel holder			
Sprockets, segmented with mud relief notches Multi-shank scarifier -Weight (including hydraulic control unit) -Beam length -Maximum lift above ground -Maximum digging depth Other standard equipment Grease gun holder Marks and plates, for USA and Puerto Rico Paint, Komatsu standard Parts book and 0&M manual Shovel holder • • • • • • • • • • • • •			
Multi-shank scarifier -Weight (including hydraulic control unit) 1,780 kg 3,924 lbsBeam length 2,170 mm 7'1" -Maximum lift above ground 640 mm 2'1" -Maximum digging depth 580 mm 1'11" Other standard equipment D71 D71i Grease gun holder • • Marks and plates, for USA and Puerto Rico • • Paint, Komatsu standard • • Parts book and 0&M manual • • Shovel holder • •		•	•
-Weight (including hydraulic control unit) 1,780 kg 3,924 lbsBeam length 2,170 mm 7'1" -Maximum lift above ground 640 mm 2'1" -Maximum digging depth 580 mm 1'11" Other standard equipment D71 D71i Grease gun holder • • Marks and plates, for USA and Puerto Rico • • Paint, Komatsu standard • • Parts book and 0&M manual • • Shovel holder • •		0	0
-Beam length -Maximum lift above ground -Maximum digging depth Other standard equipment Grease gun holder Marks and plates, for USA and Puerto Rico Paint, Komatsu standard Parts book and O&M manual Shovel holder 2,170 mm 7'1" 640 mm 2'1" 580 mm 1'11" D71 D71i • • • • • • • • • • • • • • • • Shovel holder Auximum digging depth Fall book and O&M manual Fall book and O&M manual		•	Ŭ
-Maximum digging depth 580 mm 1'11" Other standard equipment D71 D71i Grease gun holder			
Other standard equipmentD71D71iGrease gun holder••Marks and plates, for USA and Puerto Rico••Paint, Komatsu standard••Parts book and 0&M manual••Shovel holder••			
Grease gun holder Marks and plates, for USA and Puerto Rico Paint, Komatsu standard Parts book and O&M manual Shovel holder • • • • • • • • • • • • • • • • • •		D74	D74:
Marks and plates, for USA and Puerto Rico Paint, Komatsu standard Parts book and O&M manual Shovel holder • • • • • • • • • • • • • • • • • •			
Paint, Komatsu standard Parts book and O&M manual Shovel holder • • •			
Parts book and O&M manual Shovel holder • •			
Shovel holder • •	<u></u> -		

[†]1 Dozer assembly and rear-mounted equipment are not included in base machine standard equipment. For a complete list of available attachments, please contact your local Komatsu distributor.

^{*2} Wide specification for use with 169" (915 mm) blade

Standard equipment	•
Optional equipment	0
Optional (field install)	
Not applicable	-

Product designs, specifications and/or data in this document are provided for informational purposes only and are $not\,warranties\,of\,any\,kind.\,Product\,designs\,and/or\,specifications\,may\,be\,changed\,at\,any\,time\,without\,notice.\,The$ only warranties that apply to sales of products and services are Komatsu's standard written warranties, which will be furnished upon request.

Komatsu and other trademarks and service marks used herein are the property of Komatsu Ltd. or its subsidiaries, or the respective owners or licensees.











